Eterna Product Guide



Eterna 100mm

Designed to meet the highest standards for public, commercial, and residential works, Eterna is the ultimate solution for demanding urban conditions. This reliable 100mm (3.94") thick interlocking pavement system, manufactured using Oaks' EliteFinish™ face-mix technology, delivers a harder wearing, more durable, and smoother textured surface. The system features four modular sizes, individually packaged, and a core group of enduring colour blends. Eterna's sleek interlocking pavement design offers vast patterning possibilities, providing a perfect blend of aesthetics and performance.

🐨 Elite**Finish**™

EliteFinish[™] is an advanced manufacturing process that delivers richer, more vibrant colour and a harder wearing, more durable and smoother textured surface.

The surface of our EliteFinish[™] products is a specially engineered layer of finely-ground, durable aggregates combined with rich colour and concentrated cement. The paver foundation uses coarser stone to ensure long term performance in application. The resulting product delivers an enhanced finish and greater structural integrity.

Pavers: Eterna, Dover and Onyx

-

1

RED

-

-1

0

Colours

When ordering Eterna, try to secure product from a single batch lot to reduce the risk of variability. Colour and tonal consistency between different sizes and batch lots cannot be guaranteed.

STOCK COLOURS







CLOUDBURST

LUNA



NON-STOCK COLOURS















NON-STOCK PRODUCTS: Please be aware that these products are made to order as required. Minimum quantities and advance lead times must be considered to ensure your products arrive on time. Contact your Oaks Sales Representative to discuss your project requirements prior to specifying.

Sizes & Packaging



100x300 Stone 3.94 x 11.81" (100 x 300mm) Pieces/layer: 33 Coverage/layer: 100% Individually Packaged



100x400 Stone 3.94 x 15.75" (100 x 400mm) Pieces/layer: 22 Coverage/layer: 100%

Individually Packaged



200x600 Stone 7.87 x 23.62" (200 x 600mm) Pieces/layer: 8 Coverage/layer: 100% Individually Packaged



400x600 Stone 15.75 x 23.62" (400 x 600mm) Pieces/layer: 5 Coverage/layer: 100% **Individually Packaged**

Packaging Specs

† Packaged with mesh between layers.

		BUNDLE SPECIFICATIONS				PER SECTION SPECIFICATIONS				
ETERNA 100mm	LAYER	RS SQ. FT.	LIN. FT.	PIECES	WEIGHT	SECTIONS	SQ. FT.	LIN. FT.	PIECES	WEIGHT
100x300 Stone	6	64	65 (soldier) 194.9 (sailor)	198	2979	Layer †	10.7	10.8 (soldier) 32.5 (sailor)	33	497
100x400 Stone	6	57	43.3 (soldier) 173.2 (sailor)	132	2684	Layer †	9.5	7.2 (soldier) 28.9 (sailor)	22	447
200x600 Stone	6	62	31.5 (soldier) 94.5 (sailor)	48	2889	Layer †	10.3	5.3 (soldier) 15.8 (sailor)	8	481
400x600 Stone	5	64.6	32.8 (soldier) 49.2 (sailor)	25	3012	Layer †	12.9	6.6 (soldier) 9.8 (sailor)	5	602

All Oaks Landscape products fully meet or exceed the latest version of CSA A231, ASTM C936, ASTM C1372 or ASTM C1782 as applicable to the specific product and area of sale.

Recommended Uses


PRODUCT	THICKNESS	SIZES	DRIVEWAY	PARKING LOT	RESIDENTIAL ROAD	MAIN STREET	EMERGENCY ROUTE	INDUSTRIAL AREA	EliteFinish [™]
Eterna	100mm	100x300 Stone	\checkmark			\checkmark	\checkmark	\checkmark	\checkmark
		100x400 Stone	\checkmark	\checkmark			\checkmark		\checkmark
		200x600 Stone	\checkmark	\checkmark					\checkmark
		400x600 Stone	\checkmark	\checkmark			\checkmark		\checkmark

Eterna pavers with EliteFinish[™] delivers richer and more vibrant colour and a harder wearing, more durable and smoother textured surface.

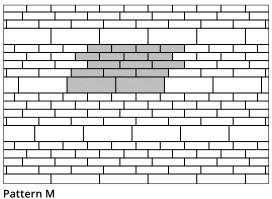
Laying Patterns

Additional AutoCad laying patterns and PAT files are available on our website. Visit the Eterna product page at: www.bramptonbrick.com/en/eterna

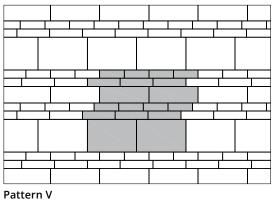
SAMPLE PATTERNS



Pattern B (100x300 Third Running Bond)



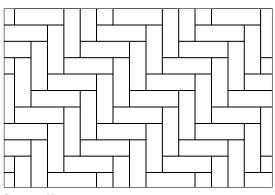
(Multi-Sized Running Bond)



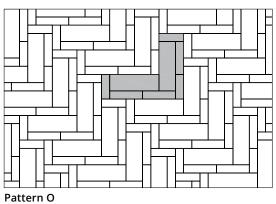
(Multi-Sized Running Bond)



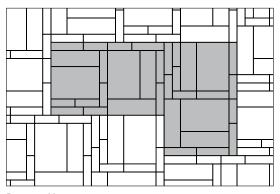
Download Additional Eterna Laying Patterns



Pattern K (200x600 Herringbone)



(Multi-Sized L Shape)



Pattern X (Multi-Sized L-Shape)

Product Combinations

HORIZONTAL AND VERTICAL COMBINATIONS

Eterna paver colours were developed to work with other Oaks Landscape and Brampton Brick masonry products. Here we show a few suggestions for combining Eterna with our landscape and masonry wall products.



Paver: Eterna, Cloudburst Masonry Wall: Contempo, Nickel Landscape Wall: Nueva® 75, Cloudburst





Paver: Eterna, Luna Masonry Wall: Contempo, Dover Landscape Wall: Proterra™ Smooth, Natural





Paver: Eterna, Twilight Masonry Wall: Contempo, Onyx Landscape Wall: Proterra™ Smooth, Greyfield





Paver: Eterna, Cloudburst Masonry Wall: Vivace, Tweed Landscape Wall: Modan, Champagne



Paver: Eterna, Luna Masonry Wall: Granada, Ashland Landscape Wall: Gardenia Linear, Chartan



Paver: Eterna, Twilight Masonry Wall: Artiste 2, Champagne Landscape Wall: Nueva® 150, Champagne



OAKSPAVERS.COM

CA 1.800.709.OAKS (6257) **US** 1.800.876.OAKS (6257)

BRAMPTON 225 WANLESS DRIVE BRAMPTON, ON L7A 1E9

BOISBRIAND 4200, MARCEL-LACASSE BOISBRIAND, QC J7H 1N3

BROCKVILLE 3007 COUNTY RD. #29, PO BOX 141 BROCKVILLE, ON K6V 5V2

CAMBRIDGE 1038 RIFE ROAD CAMBRIDGE, ON N1R 5S3

HILLSDALE 2108 FLOS ROAD FOUR EAST HILLSDALE, ON LOL 1V0

MARKHAM 455 RODICK ROAD MARKHAM, ON L6G 1B2

DETROIT 51744 PONTIAC TRAIL WIXOM, MI 48393

FARMERSBURG 1256 EAST COUNTY RD. 950 N. FARMERSBURG, IN 47850

landscape ontario.com





Product representations shown in this publication are intended to convey the general colour, texture and appearance of the product. Variations may occur in the manufacturing and printing process. Always select from current, physical product samples.